800 /1100

## SMARTFOLD ULTRA FOLDER-GLUERS





### **SMARTFOLD ULTRA** Folder-gluers

# EQUIPPED WITH ADVANCED STATE OF THE ARTTECHNOLOGIES FOR FAST JOB CHANGEOVER.

SMARTFOLD ULTRA folder gluer models are equipped with advanced state of the art technologies for fast job changeover, especially focussed on multi-type work capabili-ties with medium-long to shorter run lengths in mind.

Motorized carriers, full and sectional job/memory recall, new "universal multifunction section" with integrated "bump & turn" allows to turn cartons 90° and its alignment. Pre-breakers device by outer belts on both sides. New servo drives technologies, extra length crash lock bottom section. Extra folding & closing section with collapsible central carrier, able to produce complex carton structures, straigh line, lock bottom, 4 & 6 corner cartons and more. DGM has been committed to offer the industry an affordable, cost ef-fective and complete state of the art solution for the folding and gluing needs of today's converter and market demands, one of the best cost/value/productivity equipment combination to be offered to the industry.



#### **MODELS**

#### SMARTFOLD ULTRA 800 PC / 1100 PC Suitable for straight-line, crash-lock bottom

Suitable for straight-line, crash-lock bottom & double wall boxes.

#### SMARTFOLD ULTRA 800 SL / 1100 SL

Suitable for straight-line, crash-lock bottom, double wall, 4 & 6 - corner boxes.


#### **MATERIALS**



Plastic



Carton board



#### BOXES



Straight line Lock - bottom box



Double - wall Box 4 corner Box



4 corner Box with Lid



6 - corner box



#### **COMPONENTS** FOR ALLMODELS



1

#### Feeder section

- Driven independently by servo motor.
- Friction feeder with 6/8 untimed feeding belts, 30 mm width.
- Electronic pile vibrator.
- Lateral feed gates fully adjustable to the width of the blank.
- Three adjustable front feed knives with carton spacing carriers (bogies).



2

#### Side register section

- Driven independently by servo motor.
- Independent section with an unparallel lower carrier that guides the box to a parallel handrail that allows a perfect blank alignment.



3 |

#### Pre-folding section

- Driven independently by servo motor.
- Left hand glue flap pre-folder up to 180°.
- Third crease line pre-folder up to 135°.
- 1st and 3rd crease openers.
- Three upper and lower carriers along full section.



4 |

#### Multi-function section

- Driven independently by servo motor.
- Extra length crash lock bottom section.
- 3 sets of upper and lower transfer carriers along the section.
- Complete set of folding hooks and helixes to fold the front flaps of the blank smooth and accurately.
- Set of accessories for "B" lock bottom.
- Integrated "bump & turn" allows to turn cartons 90° and its alignment.
- Pre-breakers device by outer belts on both sides.



5

#### Gluing unit


- One lower (left side) gluing tank.
- Easy to remove and clean.
- Standard 3 & 5 mm width glue disc.
- Optional electronic upper gluing system by guns, upon request.



6

#### Folding and closing section

- Driven independently by servo motor.
- Extra length folding & closing section, 4.5 meters long.
- Collapsible central carrier by pneumatic system, saving time for set-up and allows to run small boxes.
- Lifting central upper carrier by pneumatic system.
- Smooth and accurate folding of 2nd and 4th crease.
- Outer folding belts adjustable up to 180° with variable speed.
- Two upper & two lower carriers with 25 mm lower and 30 mm outer helts
- Width-wise adjustable heavy-duty compression rollers (optional).
- Detectors of proximity between carriers to avoid damages when approaching.



7

#### Trombone section


- Driven independently by servo motor.
- Pneumatic box ejector, for quality control without interrupting the flow of boxes
- Upper and lower drive mechanism for length adjustment.
- Equipped with automatic belt tension-adjusting system.
- Continuous and automatic box collection mechanism that ensures a neat transfer to the Press section, guaranteeing a well aligned flow.
- · Electronic counter and "Kicker" for marking batches.
- Squaring device for crashlock bottomboxes (optional).



8

#### Press section

- Manual and Automatic speed variation in coordination with a photocell.
- Upper section moves back and forward, allowing for different box length.
- 5.5 meters total length with 3.1 meters effective pressure length.
- Pneumatic pressure adjustment to avoid marks.



a

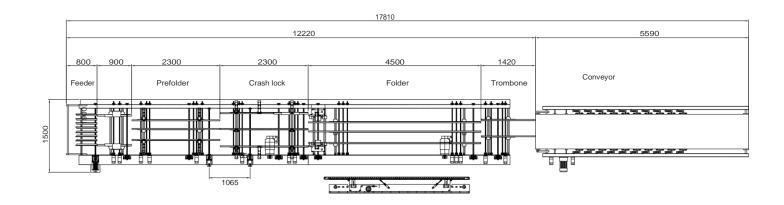
#### 4 & 6 corner device

 Motorized and untimed electronic back folding system with intelligent servo motor technology. It allows accurate folding of all back flaps by mean of hooks installed in two independent shafts controlled electronically.

### SMARTFOLD ULTRA 800 /1100



#### **SCHEME SMARTFOLD ULTRA 1100**



SPECIFICATIONS			
SMARTFOLD ULTRA	800	1100	
Processed materials			
Carton board max.	800 g/m2	800 g/m2	
Corrugated flute type	N, E & F	N, E & F	
Capability			
Speed max.	500 m/min	500 m/min	
Inching speed	20 m/min	20 m/min	
Thickness of folded box max.	20 mm	20 mm	
Blank width	800 mm	1100 mm	
Dimensions & weight	PC SL	PC SL	
Length	17.81 m 17.81 m	17.81 m 17.81 m	
Width	1.6 m 1.6 m	1.9 m 1.9 m	
Height	1.9 m 1.9 m	1.9 m 1.9 m	
Net Weight	11.3 Ton 11.5 Ton	11.7Ton 11.9Ton	
Installation			
Electrical connected load	66 kW 66 kW	66 kW 66 kW	
Compressed air	6 bar 6 bar	6 bar 6 bar	
Air compressor capacity	10 m <sup>3</sup> /h 10 m <sup>3</sup> /h	10 m³/h 10 m³/h	
Air tank capacity	60 L 60 L	60 L 60 L	

BOXES	800	1100
Straight line	A: 150 - 800 mm B: 100 - 1100 mm E: 70 - 390mm	A: 195 - 1100 mm B: 100 - 1200 mm E: 90 – 540mm
Lock - bottom	A: 150 - 800 mm B: 110-1100 mm E: 70 - 390 mm	A: 195 - 1100 mm B: 110 - 1200 mm E: 90 - 540 mm
Double - wall	A: 200 - 800 mm B: 100 - 1100 mm D: 30 - 150 mm E: 80 - 680 mm	A: 240 - 1100 mm B: 100 - 1200 mm D: 30 - 150 mm E: 100 - 960mm
4 - corner	A: 140 - 800 mm B: 140 - 1100 mm H: 25 - 150 mm	A: 160 - 1100 mm B: 140 - 1200 mm H: 25 - 150 mm
4 - corner with Lid	A: 250 - 800 mm B: 140 - 1000 mm H: 25 - 150 mm	A: 270 - 1100mm B: 140 - 1100 mm H: 25 - 150 mm
6 - corner	A: 250 - 800 mm B: 140 - 1000 mm H: 25 - 150 mm	A: 270 - 1100mm B: 140 - 1100 mm H: 25 - 150 mm

Huizhou De Gang Machinery Co., Ltd



USA & Canada exclusive distributor:

